

Result of the Election of the Student Parliament 2022

In accordance with the Rahmenwahlordnung der Studierendenschaft (RWO) in the version of the 6th February 2018 (AmBek UP No. 01/2019, pages 14-19), the student body of the University of Potsdam elected the 25th student parliament from June 21, 2022, to June 23, 2022 in a free and fair election by secret ballots:

List	Votes	Amount	Seats ¹
migrantisch grüne Liste (mgL)	76	2,12%	1
Grüne Hochschulgruppe Potsdam (GHG)	859	23,92%	6
DIE LINKE.SDS	679	18,91%	5
Ring Christlich Demokratischer Studenten (RCDS)	299	8,33%	2
Gruppe Gesundheit und Spaß (GGuS)	100	2,78%	1
UP.rising	802	22,33%	6
Bündnis für Fachschaften (BFF)	340	9,47%	3
Juso Hochschulgruppe (Juso-HSG)	436	12,14%	3
Total	3591	100,00%	27

¹ In accordance with § 8 (4) of the Rahmenwahlordnung der Studierendenschaft der Universität Potsdam, calculated according to the Sainte-Laguë/Schepers-Divisor method.

Number of people eligible to vote20.147Number of valid ballot papers1251Number of invalid ballot papers12

Electoral Participation

Total	6,17%
Digital Engineering Faculty	25,96%
Faculty of Human Sciences	3,33%
Law Faculty	6,61%
Faculty of Science	5,37%
Faculty of Arts	4,32%
Faculty of Economic and Social Sciences	7,60%
Faculty of Health Sciences	0,00%
Without Faculty	0,00%




The total number of votes for each individual candidacy, the members elected per electoral list, and the order of members and substitute members within the electoral lists are attached on the last pages of this report.

The Student Election Committee was made aware of a possible violation of the RWO during the election. It initiated an audit of the incidents according to § 21 (1) RWO. The result is to be understood subject to this audit.

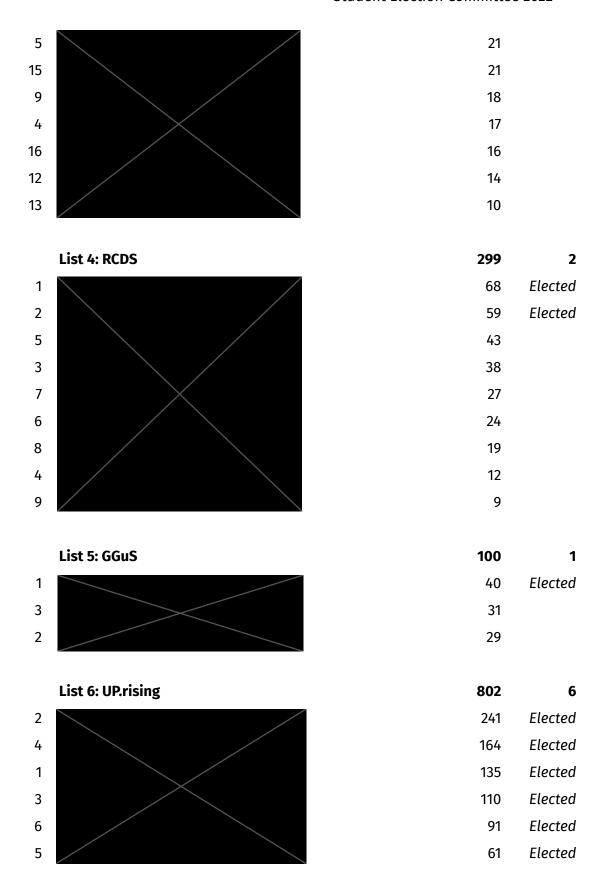
In accordance with § 21 (1) RWO, objections to this result and the validity of the election can be made in writing to the Student Election Committee until July 4, 2022, 3 PM.

Potsdam, June 27, 2022

















3	340
Elected	51
Elected	48
Elected	48
	35
	32
	29
	27
	21
	18
	17
	14
3	436
Elected	93
Elected	54

